

Bentham Global Income Fund

August 2021

Investment Objective

The Fund provides exposure to global credit markets and aims to generate income with some potential for capital growth over the medium to long term.

Fund Performance as at 31 August 2021 (%)										
	1 month	3 months	6 months	1 year	3 years (p.a.)	5 years (p.a.)	7 years (p.a.)	10 years (p.a.)	15 years (p.a.)	Since inception (p.a.)
Gross return (before fees)	0.43	0.34	1.77	8.87	4.33	5.99	5.24	7.35	7.29	7.52
Growth return (after fees)	0.11	-1.40	-2.59	2.35	-1.12	0.50	-0.33	0.93	0.03	0.25
Distribution return	0.25	1.56	4.08	6.15	4.66	4.73	4.79	5.62	6.45	6.46
Total return (after fees) ¹	0.36	0.16	1.49	8.50	3.54	5.23	4.46	6.55	6.48	6.71
Benchmark	0.05	1.28	2.11	0.56	2.68	2.28	2.85	3.44	4.39	4.57
Active return (after fees) ²	0.32	-1.11	-0.62	7.94	0.86	2.94	1.61	3.11	2.09	2.14

Source: Fidante Partners. Past performance is not indicative of future performance. Returns may be volatile and may vary from year to year.

Portfolio and Market Returns

The Bentham Global Income Fund had a total return (after fees) of 0.36% in the month of August, outperforming the benchmark (50% Bloomberg AusBond Bank Bill Index, 50% Bloomberg AusBond Composite Index) by 0.32%. On a before fees basis the fund returned 0.43% for the month, outperforming the benchmark by 0.38%.

August was a mostly quiet month in markets with much of the Northern Hemisphere enjoying late summer holidays and policy makers focused on Jackson Hole.

The top contributors to performance included Global Syndicated Loans, Bank Capital Securities and Global High Yield; whilst the bottom performing contributors included Investment Grade Credit, Equity Securities and Global Hybrids.

The credit market outlook remains favourable, particularly floating rate markets with the potential to benefit from rising interest rates and higher inflation should it continue. The macro environment remains supportive; with vaccination rates rising which will allow activity to increase (particularly for Covid-19 afflicted industries such as tourism & travel). Consumers have built up savings with pent up demand, and government fiscal policies have become extremely supportive.

Credit spreads (which provide additional yield above cash rates and bond yields) are likely to remain attractive in a low cash rate environment, and with less exposure to the risk of inflation. More broadly, market valuations have been heavily influenced by coordinated monetary and fiscal policy leading to higher asset prices in equities and government bonds.

Portfolio Summary Statistics				
Yield to maturity	3.93%			
Running yield	2.80%			
Credit spread ³	+279bps			
Number of issuers	729			
Interest rate duration	-0.55 years			
Credit duration	4.43 years			
Investment grade ⁴ exposure	54% of portfolio			
Fund size	A\$2,177,110,121			
Fund size	A\$2,177,110,121			

Risk Characteristics	
5 Year Volatility⁵	5.15
5 Year Sharpe Ratio ⁶	0.92
5 Year Tracking Error ⁷	5.67
5 Year Information Ratio ⁸	0.65

Fund Distributions	
Distribution frequency	Monthly
Monthly distribution ⁹	0.25% (Aug 2021)
Target distribution rate (FY22) ¹⁰	3.00%

¹ Total Return (after fees) is calculated using pre-distribution month end withdrawal unit prices, and assumes all income is reinvested in additional units. Total Return equals Growth return (after fees) plus Distribution return (after fees).

² Active Return of the Fund is the difference between the Total Return and the return of the Benchmark. Gross Returns (before fees) are calculated by adding back the fees and expenses deducted. Please refer to the PDS for more information on fees and expenses.

³ Spread over the swap rate.

⁴ An assigned credit rating of BBB-/Baa3 or better by a credit rating agency.

⁵ Volatility is Standard Deviation.

⁶ Sharpe Ratio is the excess return over the Bloomberg AusBond Bank Bill Index (before fees) divided by Standard Deviation.

⁷ Tracking Error is the Standard Deviation of the Active Return (before fees).

⁸ Information Ratio is the Active Return (before fees) divided by the Tracking Error.

⁹ Calculated as the cents per unit (CPU) distribution at the month end divided by the ex-distribution unit price at the start of the month.

¹⁰ Bentham intends to achieve the distribution rate for FY2022 with taxable income. If there is a shortfall of taxable income, the distribution may possibly include a capital return. The current distribution rate setting was based on the running yield of the Fund as at 30 June 2021 and assumes the Fund continues to achieve an equivalent yield for FY2022. Actual distributions, however, can differ from this setting because of future matters which are not known or able to be presently identified.



Bentham Global Income Fund

August 2021


Monthly Distribution Returns History (%) ¹													
Financial Year	Jul	Aug	Sep	Oct	Nov	Dec	Jan	Feb	Mar	Apr	May	Jun	YTD ²
2022	0.25	0.25	-	-	-	-	-	-	-	-	-	-	0.50
2021	0.29	0.28	0.28	0.29	0.29	0.30	0.29	0.30	0.83	0.85	0.85	1.07	6.39
2020	0.29	0.30	0.30	0.29	0.29	0.29	0.30	0.29	0.34	0.33	0.33	0.73	3.95
2019	0.33	0.33	0.32	0.33	0.33	0.34	0.33	0.34	0.34	0.34	0.33	0.33	3.97
2018	0.37	0.33	0.34	0.33	0.33	0.33	0.34	0.33	0.33	0.34	0.54	0.90	4.96
2017	0.37	0.37	0.37	0.37	0.37	0.37	0.38	0.37	0.37	0.37	0.37	0.36	4.88

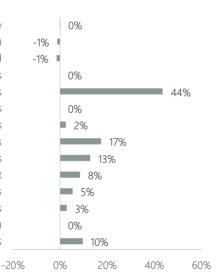
Source: Fidante Partners

Past distributions are no indication of future distributions.

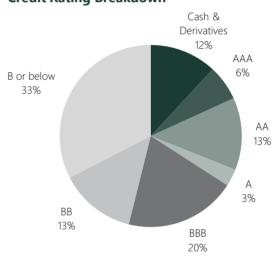
- 1 Calculated as the cents per unit (CPU) distribution at month end divided by the ex-distribution unit price at the start of the month.
- ² Annual distribution return (Year-to-Date) is calculated as the Total Return (after fees) minus Growth Return. Total Return (after fees) is calculated using pre-distribution month end withdrawal unit price, and assumes distributions are reinvested. Growth Return equals the percentage change in unit price.

Portfolio Asset Allocation

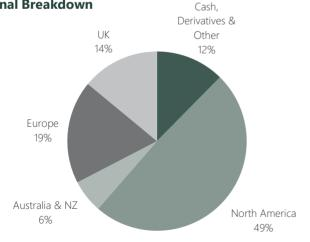




Credit Rating Breakdown



Regional Breakdown



Top 5 Industry Exposures (Moody's SIC)					
Banking	16.9%				
Aerospace and Defense	9.8%				
Electronics	7.5%				
Healthcare, Education and Childcare	6.6%				
RMBS	5.3%				

Pricing and Fees	
Unit frequency pricing	Daily
Management fee	0.72%
Recoverable expenses	0.03% (Aug 2021)
Buy/sell spread ³	+0.260%/-0.260%
Entry and exit fees	Nil
Minimum initial investment	A\$10,000

 $^{^{\}rm 3}$ Buy/sell spread is retained in the Fund to cover transaction costs. It is not paid to the Investment Manager. The buy/sell spread is reviewed on a monthly basis to ensure it fairly reflects market transaction costs.



Bentham Global Income Fund

August 2021

Fund Overview		Platform Availability & mFund Code						
Portfolio Manager	Richard Quin	AMP Flexi Super MT	✓	OnePath OneAnswer	✓			
Inception date	16 September 2003	AMP PortfolioCare	✓	OnePath PortfolioOne	✓			
APIR code	CSA0038AU	AMP PPS	✓	IOOF – Pursuit Select	✓			
Benchmark	50% Bloomberg Ausbond Composite Bond Index	AMP Wealthview		Macquarie Wrap Super Manager	✓			
	CSA0038AU 50% Bloomberg Ausbond Composite Bond Index and 50% Bloomberg Ausbond Bank Bill Index rse Global credit and fixed interest markets, including but not limited to, government backed bonds, securitised credit, global syndicated loans, global high yield bonds, equities and derivatives Actively managed. Minimum exposure of 50% to investment grade rated securities osure Actively managed Aims to be fully hedged to AUD • Active specialist management • Access to global investment opportunities not	- Asgard eWrap	✓	Macquarie Wrap Investment	✓			
Investment universe	, ,	Asgard Infiniti-Select	✓	MLC Wrap – IDPS	✓			
	9 ,	Asgard Master Trust	✓	MLC Wrap – Super	✓			
- H. H.		North	✓	MLC Navigator	✓			
Credit quality	, ,	Summit	✓	Netwealth – Public	✓			
Interest rate exposure	Actively managed	BT Panorama	✓	Oasis	✓			
Currency	Aims to be fully hedged to AUD	BT Wrap	✓	Perpetual Wealth Focus	✓			
Fund features	Active specialist management	Federation	✓	PowerWrap	✓			
	 Access to global investment opportunities not typically available to direct retail investors 	FirstWrap	✓	Synergy	✓			
	Highly diversified portfolio	Grow Wrap	✓	uXchange	✓			
	Regular monthly distributionsDaily unit pricing	Hillross Portfolio Care	✓	ASX mFund Settlement Service BAN	√105			
	Australian domiciled trust with more than 15 years' track record	HUB24	✓					
	Competitive fee							





More information:

Retail Investors: Fidante Partners Investor Services on 13 51 53 or info@fidante.com.au

<u>Advisers</u>: Please contact <u>funds@benthamam.com</u> or call 02 9994 7929 <u>Institutional Investors / Consultants</u>: <u>institutional@benthamam.com</u>

Website: www.benthamam.com
PDS: Bentham Global Income Fund PDS

Zenith: The Zenith Investment Partners ("Zenith") Australian Financial Services License No. 226872 rating (assigned March 2019) referred to in this document is limited to "General Advice" (as defined by the Corporations Act 2001) for Wholesale clients only. This advice has been prepared without taking into account the objectives, financial situation or needs of any individual. It is not a specific recommendation to purchase, sell or hold the relevant product(s). Investors should seek independent financial advice before making an investment decision and should consider the appropriateness of this advice in light of their own objectives, financial situation and needs. Investors should obtain a copy of, and consider the PDS or offer document before making any decision and refer to the full Zenith Product Assessment available on the Zenith website. Zenith usually charges the product issuer, fund manager or a related party to conduct Product Assessments. Full details regarding Zenith's methodology, ratings definitions and regulatory compliance are available on our Product Assessment's and at http://www.zenithpartners.com.au/RegulatoryGuidelines.

Morningstar: The Morningstar Analyst Rating™ for Bentham Global Income Fund is 'Silver' as of 30/01/2019. © 2019 Morningstar, Inc. All rights reserved. Neither Morningstar, its affiliates, nor the content providers guarantee the data or content contained herein to be accurate, complete or timely nor will they have any liability for its use or distribution. Any general advice or 'class service' have been prepared by Morningstar Australasia Pty Ltd (ABN: 95 090 665 544, AFSL: 240892) and/or Morningstar Research Ltd, subsidiaries of Morningstar, Inc, without reference to your objectives, financial situation or needs. Refer to our Financial Services Guide (FSG) for more information at www.morningstar.com.au/s/fsg.pdf. You should consider the advice in light of these matters and if applicable, the relevant Product Disclosure Statement before making any decision to invest. Our publications, ratings and products should be viewed as an additional investment resource, not as your sole source of information. Past performance does not necessarily indicate a financial product's future performance. To obtain advice tailored to your situation, contact a professional financial adviser.



This material has been prepared by Bentham Asset Management ABN 92 140 833 674 AFSL 356199 (Bentham), the investment manager of Bentham Global Income Fund (Fund). Fidante Partners Services Limited ABN 44 119 605 373 AFSL 320505 (Fidante) is a member of the Challenger Limited group of companies (**Challenger Group**) and is the responsible entity of the Fund. Other than information which is identified as sourced from Fidante in relation to the Fund, Fidante is not responsible for the information in this material, including any statements of opinion.

It is general information only and is not intended to provide you with financial advice or take into account your objectives, financial situation or needs. You should consider, with a financial adviser, whether the

It is general information only and is not intended to provide you with financial adviser, whether the information is suitable to your circumstances. The Fund's Target Market Determination and Product Disclosure Statement (PDS) available at www.fidante.com should be considered before making a decision about whether to buy or hold units in the Fund. To the extent permitted by law, no liability is accepted for any loss or damage as a result of any reliance on this information.

Past performance is not a reliable indicator of future performance.

Bentham and Fidante have entered into arrangements in connection with the distribution and administration of financial products to which this material relates. In connection with those arrangements, Bentham and Fidante may receive remuneration or other benefits in respect of financial services provided by the parties.

Fidante in sort an authorised deposit-taking institution (ADI) for the purpose of the Banking Act 1959 (Cth), and its obligations do not represent deposits or liabilities of an ADI in the Challenger Group (Challenger ADI) and no Challenger ADI provides a guarantee or otherwise provides assurance in respect of the obligations of Fidante. Investments in the Fund are subject to investment risk, including possible delays in repayment and loss of income or principal invested. Accordingly, the performance, the repayment of capital or any particular rate of return on your investments are not guaranteed by any member of the Challenger Group.