

Bentham Asset Backed Securities Fund

July 2021

1.96

Investment Objective

To provide exposure to investment grade global asset backed securities (ABS) and generate stable income with some capital growth.

Fund Performance as at 31 July 2021 (%) 1 month 3 months 6 months 1 vear 2 year (p.a.) 3 year (p.a.) Since inception (p.a.) Gross return (before fees) 0.14 0.51 1.15 4.43 2.47 2.76 3.52 Growth return (after fees) 0.00 015 -1 34 0.98 -0.84 -0.79 030 Distribution return 014 0.31 249 3 59 298 322 2.89 0.14 0.46 2.14 2.43 Total return (after fees)1 115 4 57 3 19 0.89 Benchmark 0.00 0.01 0.01 0.39 1.23

0.45 Source: Fidante Partners. Past performance is not indicative of future performance. Returns may be volatile and may vary from year to year.

1.14

4.51

174

Portfolio Returns

Active return (after fees)2

The Bentham Asset Backed Securities Fund had a total return (after fees) of 0.14% in the month of July, outperforming the benchmark (Bloomberg AusBond Bank Bill Index) by 0.14%. On a before fees basis the fund returned 0.14% for the month, outperforming the benchmark by 0.14%.

0.14

Portfolio Exposures

The Fund's sector allocations are 29.2% in US Broadly Syndicated Collateralised Loan Obligations (CLO), 20.2% in European CLO, 15.4% in UK Residential Mortgage Backed Securities (RMBS), 8.9% in Middle Market CLO, 7.6% in Cash & Derivatives, 7.3% in Australian RMBS, 4.0% in Aircraft ABS, 3.7% in Credit Card ABS, 2.9% in US Commercial Real Estate (CRE), 0.4% in Auto ABS, 0.3% in European RMBS and 0.1% in Personal Loan ABS.

Contributors

The top performing contributors to performance included European CLO and US Broadly Syndicated CLO; whilst the bottom performing contributors included US CRE and European RMBS.

Outlook

The Fund remains focused on the higher rated tranches of ABS issuance, offering investors a high credit quality, higher yielding, secured alternatives to investment grade corporate and government bonds, with low interest rate risk.

We place a high value on the structural benefits ("terms") typically included in global ABS structures to help preserve the principal of investors in the higher-rated tranches, such as cashflow priority, security, seniority, and reduction in leverage over time.

Portfolio Summary Statistics						
Yield to maturity	2.41%					
Running yield	1.68%					
Credit spread ³	+132bps					
Number of issuers	80					
Interest rate duration	0.41 years					
Credit duration	4.41 years					
Average credit quality ⁴	AA+					
Fund size	A\$142,454,978					

153

Risk Characteristics				
1 Year Volatility ⁵	0.73			
1 Year Sharpe Ratio ⁶	5.96			
1 Year Tracking Error ⁷	0.73			
1 Year Information Ratio ⁸	6.01			

Fund Distributions	
Distribution frequency	Monthly
Monthly distribution ⁹	0.14% (Jul 2021)
Target distribution rate (FY22) ¹⁰	1m BBSW + 1.25%

¹ Total Return (after fees) is calculated using pre-distribution month end withdrawal unit prices, and assumes all income is reinvested in additional units. Total Return equals Growth return (after fees) plus Distribution return (after fees).

² Active Return of the Fund is the difference between the Total Return and the return of the Benchmark. Gross Returns (before fees) are calculated by adding back the fees and expenses deducted. Please refer to the PDS for more information on fees and expenses.

³ Spread over the swap rate.

⁴The average credit quality is calculated using a duration adjusted Moody's Weighted Average Rating Factor (WARF) for both the S&P and Moody's security credit ratings within a

Volatility is Standard Deviation.

⁶ Sharpe Ratio is the excess return over the Bloomberg AusBond Bank Bill Index (before fees) divided by Standard Deviation.

⁷ Tracking Error is the Standard Deviation of the Active Return (before fees).

⁸ Information Ratio is the Active Return (before fees) divided by the Tracking Error.

⁹ Calculated as the cents per unit (CPU) distribution at the month end divided by the ex-distribution unit price at the start of the month.

¹⁰ Target distribution rates for FY22 set at one month Australian Bank Bill Swap Rate (BBSW) plus 1.25% of the monthly unit price. Bentham intends to achieve the distribution rate for FY2022 with taxable income. If there is a shortfall of taxable income, the distribution may possibly include a capital return.

The current distribution rate setting was based on the running yield of the Fund as at 30 June 2021 and assumes the Fund continues to achieve an equivalent yield for FY2022.



Bentham Asset Backed Securities Fund

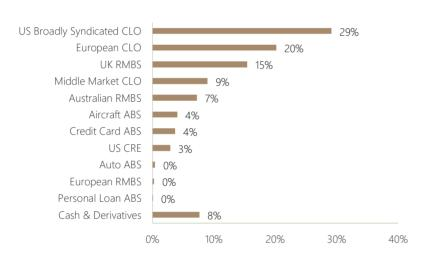
July 2021

Monthly Distribution Returns History (%) ¹													
Financial Year	Jul	Aug	Sep	Oct	Nov	Dec	Jan	Feb	Mar	Apr	May	Jun	YTD ²
2022	0.14	-	-	-	-	-	-	-	-	-	-	-	0.14
2021	0.17	0.17	0.17	0.17	0.17	0.17	0.17	1.83	0.17	0.17	0.17	0.00	3.64
2020	0.24	0.23	0.23	0.23	0.22	0.21	0.22	0.21	0.21	0.17	0.15	0.15	2.45
2019	0.31	0.30	0.30	0.30	0.30	0.30	0.32	0.31	0.29	0.30	0.28	0.41	3.75
2018	0.28	0.29	0.29	0.28	0.28	0.29	0.29	0.29	0.29	0.30	0.31	0.14	3.38

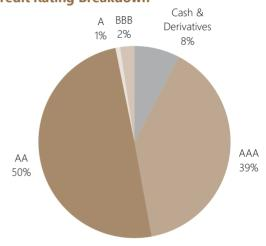
Source: Fidante Partners

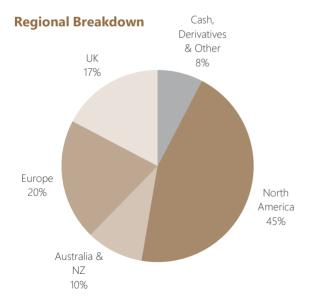
Past distributions are no indication of future distributions.

Portfolio Asset Allocation









Pricing and Fees	
Unit frequency pricing	Daily
Management fee	0.35%
Recoverable expenses	0.00% (Jul 2021)
Buy/sell spread ³	+0.120%/-0.120%
Entry and exit fees	Nil
Minimum initial investment	A\$10,000

³ Buy/sell spread is retained in the Fund to cover transaction costs. It is not paid to the Investment Manager. The buy/sell spread is reviewed on a monthly basis to ensure it fairly reflects market transaction costs.

¹ Calculated as the cents per unit (CPU) distribution at month end divided by the ex-distribution unit price at the start of the month.

² Annual distribution return (Year-to-Date) is calculated as the Total Return (after fees) minus Growth Return. Total Return (after fees) is calculated using pre-distribution month end withdrawal unit price, and assumes distributions are reinvested. Growth Return equals the percentage change in unit price.



Bentham Asset Backed Securities Fund

July 2021

Fund Overview		Platform Availability	
Portfolio Manager	Richard Quin	Asgard eWrap	✓
Inception date	31 October 2016	Asgard Infiniti-Select	✓
APIR code	HOW2852AU		
Benchmark	Bloomberg AusBond Bank Bill Index	Asgard Master Trust	✓
Performance objective	To exceed the Benchmark (cash) by 1.5% p.a. post fees over rolling three year periods	BT Panorama BT Wrap	✓ ✓
Investment universe	Includes global asset backed securities, securitised debt, government bonds, government backed	HUB24	✓
	bonds, cash and derivatives	Netwealth	✓
Credit quality objective	Minimum A-	ASX mFund Settlement Service	BAM06
Credit risk	Minimum 90% exposure to investment grade* rated securities and cash equivalents		
Interest rate risk	Largely floating rate		
Currency	Aims to be fully hedged to AUD		
Fund features	 Provides access to the global ABS market Active specialist management Portfolio diversified across ABS sectors and regions High credit quality portfolio Floating rate asset class, targeting a total return above cash Low volatility / risk level. Focus on preservation of capital Regular monthly distributions Daily unit pricing Competitive fee 		

More information:

Fund Information (for Wholesale and Institutional investors):

Daniel Conti, CAIA

Senior Portfolio Specialist

Bentham Asset Management

Tel. +61 2 9994 7923

Kate Harris

Senior Portfolio Specialist

Bentham Asset Management

Tel: +61 2 9994 7329

Fund Administration: Fidante Partners Investor Services on 13 51 53 or info@fidante.com.au

<u>Advisers</u>: Please contact <u>funds@benthamam.com</u> or call 02 9994 7929 <u>Institutional Investors / Consultants / Researchers</u>: <u>institutional@benthamam.com</u>

Website: www.benthamam.com

PDS: Bentham Asset Backed Securities Fund PDS

Tyler Purviance, CFA
Portfolio Specialist
Bentham Asset Management
Tel: +61 2 9994 7929

Email: tyler.purviance@benthamam.com

This material has been prepared by Bentham Asset Management Pty Limited (ABN 92 140 833 674) (**Bentham**), the investment manager of Bentham Asset Backed Securities Fund (ARSN 622 644 866) (**Fund**). Fidante Partners Limited ABN 94 002 835 592 AFSL 234668 (**Fidante**), is the responsible entity of the Fund(s). Other than information which is identified as sourced from Fidante in relation to the Fund, Fidante is not responsible for the information in this material, including any statements of opinion. It is general information only and is not intended to provide you with financial advice or take into account your objectives, financial situation or needs. You should consider, with a financial adviser, whether the information is suitable for your circumstances. To the extent permitted by law, no liability is accepted for any loss or damage as a result of any reliance on this information. The PDS for the Fund, issued by Fidante, should be considered before deciding whether to acquire or hold units in the Fund. The PDS can be obtained by calling 13 51 53 or visiting www.fidante.com. Neither Fidante nor any of its respective related bodies corporate guarantees the performance of the Fund, any particular rate of return or return of capital. Past performance is not a reliable indicator of future performance. Any projections are based on assumptions which we believe are reasonable, but are subject to change and should not be relied upon. Bentham and Fidante have entered into a other benefits in respect of financial services provided by the parties.