

Bentham Global Opportunities Fund

February 2019

Fund Aim

To provide diversified exposure to securities across global credit markets, with the flexibility to adapt its credit and cash exposure to suit market conditions across the credit cycle, and deliver consistent levels of income.

Fund Performance as at 28 February 2019					
	1 month	3 months	6 months	1 year	Since inception (p.a.)
Gross return (before fees)	1.12	1.20	1.14	2.56	4.39
Benchmark	0.17	0.51	0.99	1.99	1.88
Active return (before fees) ¹	0.95	0.69	0.15	0.57	2.50

Past performance is not indicative of future performance. Returns may be volatile and may vary from year to year.

Portfolio and Market Returns

The Bentham Global Opportunities Fund had a before fees return of 1.12% for the month, outperforming the benchmark by 0.95%. The top performing contributors to performance included Global Syndicated Loans, Bank Capital Securities and Collateralised Loan Obligations (CLO); whilst the bottom performing contributors included Investment Grade Credit, Residential Mortgage Backed Securities (RMBS) and Asset Backed Securities (ABS).

Portfolio Asset Allocation

During the month, exposures to Global High Yield, Global Syndicated Loans and Collateralised Loan Obligations increased, whilst exposures to Basis Trades, Cash and Investment Grade Corporate Credit decreased. Current asset allocations are 4.3% in Global High Yield, 2.0% in Global Hybrids, 45.3% in Global Syndicated Loans, 15.3% in Capital Securities, 13.1% in Collateralised Loan Obligations, -2.4% in Investment Grade Corporate Credit, 1.3% in Residential Mortgage Backed Securities, 0.5% in Equity, 2.1% in Asset Backed Securities and 18.5% in Cash, Derivatives & Credit Hedged.

Portfolio Industry and Issuer Exposures

The Fund's largest industry exposures are: 13.1% in CLO, 12.5% in Banking and 6.1% in Insurance. The Fund's top three company exposures are: 2.0% in ABN Amro Bank Nv, 1.9% in Allianz SE and 1.8% in Barclays PLC.

Portfolio Summary Statistics		
5.66%		
5.27%		
+351bps		
473		
-0.77 years		
4.58 years		
27% of portfolio		
0%		
A\$569,417,648		

Risk Characteristics	
1 Year Volatility ⁴	2.76
1 Year Sharpe Ratio ⁵	0.21
1 Year Tracking Error ⁶	2.74
1 Year Information Ratio ⁷	0.21

Fund Distributions	
Distribution frequency	Quarterly
Quarterly distribution ⁸	1.12% (Dec 2018)

¹ Active Return of the Fund is the difference between the Gross Return (before fees) and the return of the Benchmark. Gross Returns (before fees) are calculated by adding back the fees and expenses deducted. Please refer to the Information Memorandum for more information on fees and expenses.

² Spread over the swap rate

³ An assigned credit rating of BBB-/Baa3 or better by a credit rating agency.

⁴ Volatility is Standard Deviation.

⁵ Sharpe Ratio is the excess return over the Bloomberg AusBond Bank Bill Index (before fees) divided by Standard Deviation.

⁶ Tracking Error is the Standard Deviation of the Active Return (before fees).

⁷ Information Ratio is the Active Return (before fees) divided by the Tracking Error.

⁸ Calculated as the cents per unit (CPU) distribution at the month end divided by the ex-distribution unit price at the start of the month.

Bentham Global Opportunities Fund

February 2019

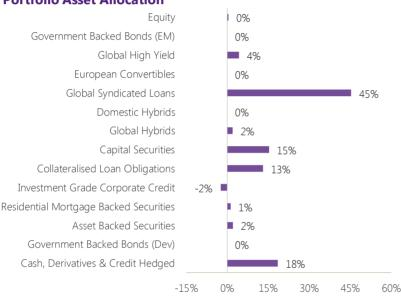
Quarterly Distribution Returns History (%) ¹					
Financial Year	Sep	Dec	Mar	Jun	YTD^2
2019	1.12	1.12	-	-	2.27
2018	0.30	0.55	0.49	0.98	2.41
2017				0.37	0.37

Source: Fidante Partners

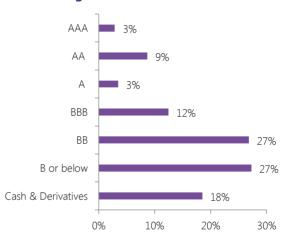
Past distributions are no indication of future distributions.

- ¹ Calculated as the cents per unit (CPU) distribution at month end divided by the ex-distribution unit price at the start of the month.
- ² Annual distribution return (Year-to-Date) is calculated as the Total Return (after fees) minus Growth Return. Total Return (after fees) is calculated using pre-distribution month end withdrawal unit price, and assumes distributions are reinvested. Growth Return equals the percentage change in unit price.

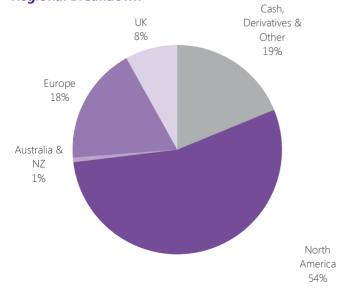
Portfolio Asset Allocation



Credit Rating Breakdown



Regional Breakdown



Top 5 Industry Exposures (Moody's SIC)			
CLO	13.1%		
Banking	12.5%		
Insurance	6.1%		
Electronics	5.8%		
Chemicals, Plastics and Rubber	4.5%		

Interest Rate Duration (yrs)	AUD	USD	EUR	GBP	Total
Total	0.10	-0.69	-0.20	0.02	-0.77



Bentham Global Opportunities Fund

February 2019

Fund Overview		
Portfolio Manager	Richard Quin	
Inception date	08 June 2017	
APIR code	HOW7031AU	
Benchmark	Bloomberg AusBond Bank Bill Index	
Performance objective	To exceed the Benchmark (cash) by 4% p.a. pre fees over rolling three year periods	
Suggested investment time frame	Medium term, minimum 3 years	
Investment universe	Global credit and fixed interest markets, including but not limited to, Australian and global hybrid securities, global high yield bonds, global syndicated loans, investment grade securities, global capital securities, asset backed securities, equities, and derivatives.	
Credit quality	Actively managed	
Interest rate exposure	Actively managed	
Leverage	Up to 30% of gross asset value	
Currency	AUD denominated, Bentham aims to hedge any foreign currency exposure back to AUD to between 85% and 115% of the NAV of the Fund.	
Fund documentation	Information memorandum for wholesale investors	

Fund Overview (Cont.)

Fund features

- Diversified: Access to a highly diversified, multi sector global portfolio of credit securities that would otherwise not be available to investors in the domestic market.
- Flexible: Actively managed Fund with the flexibility to adapt its credit and cash exposure to suit market conditions across the credit cycle, gravitating to markets with the highest risk adjusted returns. The Fund can be opportunistic when market dislocations arise and uses leverage in a deliberate and measured way when deemed appropriate.
- Regular quarterly distributions
- Daily unit pricing

Pricing and Fees	
Unit frequency pricing	Daily
Management fee (Class I)	1.00%
Recoverable expenses	0.05% p.a. estimate
Buy/sell spread ¹	+0.275%/-0.275%
Entry and exit fees	Nil
Minimum initial investment	A\$250,000

¹ Buy/sell spread is retained in the Fund to cover transaction costs. It is not paid to the Investment Manager. The buy/sell spread is reviewed on a monthly basis to ensure it fairly reflects market transaction costs.

More information:

Fund Information (for Wholesale and Institutional investors):

Daniel Conti, CAIA Senior Portfolio Specialist Senior Portfolio Specialist Bentham Asset Management Bentham Asset Management Tel. +61 2 9994 7923 Tel: +61 2 9994 7329

Email: daniel.conti@benthamam.com Email: kate.harris@benthamam.com

Tyler Purviance, CFA Portfolio Specialist

Bentham Asset Management Tel: +61 2 9994 7929

Email: tyler.purviance@benthamam.com

Fund Administration: Fidante Partners Investor Services on 13 51 53 or info@fidante.com.au

Advisers: Please contact funds@benthamam.com or call 02 9994 7929

Institutional Investors / Consultants / Researchers: institutional@benthamam.com

Website: www.benthamam.com

Information Memorandum: Bentham Global Opportunities Fund IM

Unless otherwise specified, any information contained in this publication is current as at the date of this publication and is provided by Fidante Partners Limited ABN 94 002 835 592, AFSL 234 668 (Fidante Partners), the responsible entity and issuer of interests in the Bentham Global Opportunities Fund (Fund). Bentham Asset Management Pty Ltd ABN 92 140 833 674 AFSL 356199 (Bentham) is the investment manager of the Fund. It is intended to be general information only and not financial product advice and has been prepared without taking into account any person's objectives, financial situation or needs. Each person should, therefore, consider its appropriateness having regard to these matters and the information in the information memorandum (IM) for the Fund before deciding whether to acquire or continue to hold an interest in the Fund. This Fund is only offered to wholesale clients (as defined in the Corporations Act 2001). If you acquire or hold an interest in the Fund, we will receive the fees and other benefits, which are disclosed in the IM for the Fund. Neither Fidante Partners nor a Fidante Partners related company and our respective employees receive any specific remuneration for any advice provided to you. However, financial advisers may receive fees or commissions if they provide advice to you or arrange for you to invest in the Fund. Bentham, some or all Fidante Partners related companies and directors of those companies may benefit from fees, commissions and other benefits received by another group company. Neither Fidante Partners nor any related party of Fidante Partners nor any investment manager nor any sub-adviser guarantees the repayment of your capital or the performance of any Fund or any particular taxation consequence of investing. Past performance is not a reliable indicator of future performance. The IM can be obtained from your financial adviser, our Investor Services team on 13 51 53, or on our website www.fidante.com.au. Please also refer to the Financial Services Guide on the Fidante Partners website